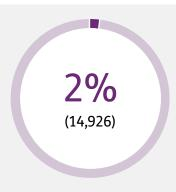
# Global developmental delay summary June 2023

# ndis

# **Insights**

8

As at 30 June 2023:



of the **610,502** active participants in the NDIS have a **primary disability of global developmental delay.** 



of participants with global developmental delay are younger than 15 years, with 74% aged under 7 years and the remaining 26% aged between 7 and 14 years.

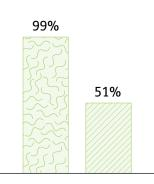


of participants with global developmental delay **are male.** 



of participants with global developmental delay have a high reported level of function.

In the year ending 30 June 2023:



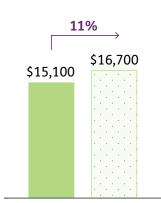
99%

of access decisions for applicants with global developmental delay **aged under 7 years** resulted in the applicant joining the Scheme, compared to 51% for those aged 7 and over.



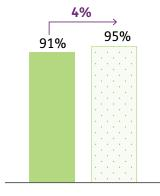
\$221 million

of paid supports were provided to participants with global developmental delay, compared to **\$161m** in the previous year, an increase of 38%.



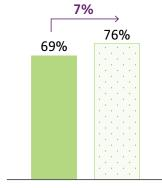
\$16,700

was the average payment for a participant with global developmental delay, an increase of 11% compared to the previous year.



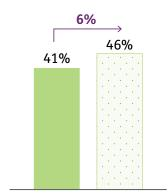
95%

of parents and carers for children with global developmental delay who had not yet started school thought the NDIS improved their child's development at their most recent plan reassessment, a 4 percentage point increase from the first reassessment.<sup>5</sup>



76%

of parents and carers for children with global developmental delay who had started school felt the NDIS has improved their child's relationship with family and friends at their most recent plan reassessment, a 7 percentage point increase from the first reassessment.<sup>5</sup>



46%

of family/carers of participants with global developmental delay were employed, a 6 percentage point increase compared to baseline of 41%.<sup>5</sup>



85%

was the weighted average satisfaction rate for participants with global developmental delay over the four stages of the pathway.

'Now she's walking and she's such a funny, happy, determined little human. Early intervention makes a world of difference.'

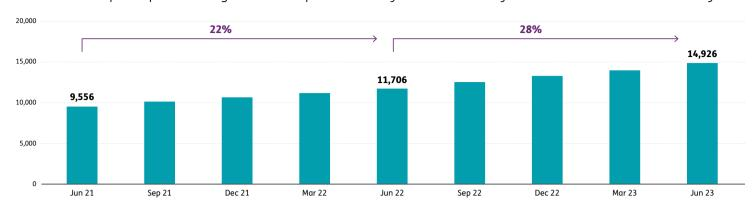
Kerry, mother of NDIS participant, Willow





# Active participant trend

The number of participants with global developmental delay has increased by 22% and 28% in the last two years.



## Access

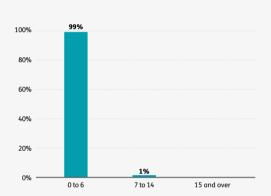
In the year ending 30 June 2023:



of access decisions for applicants with global developmental delay resulted in the applicant joining the Scheme, compared to 76% of access decisions for all applicants.



access decisions have been made for applicants with global developmental delay (4,493 participants met access and are still active).



Of the **4,493** participants with global developmental delay who joined the Scheme in the year ending 30 June 2023, **99% (4,468)** were aged under 7 years.

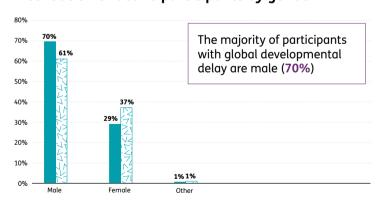
#### Global developmental delay



All participants

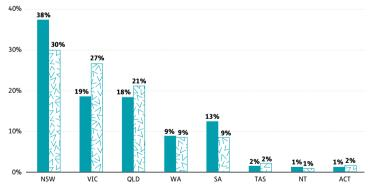
# Gender

#### Distribution of active participants by gender



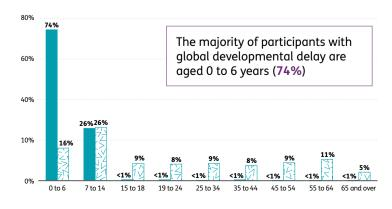
# State/Territory

#### Distribution of active participants by State/Territory



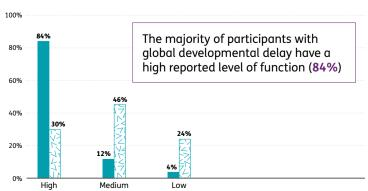
# Age band

#### Distribution of active participants by age band



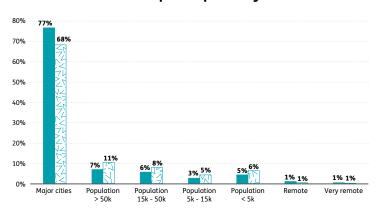
# Reported level of function

# Distribution of active participants by reported level of function



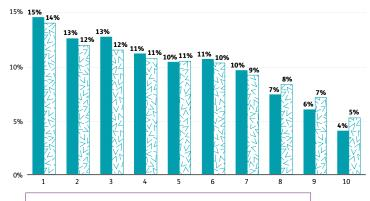
#### Remoteness

#### Distribution of active participants by remoteness



# SEIFA SCORE (using Index of Education and Occupation)

#### Distribution of active participants by SEIFA score<sup>1</sup>



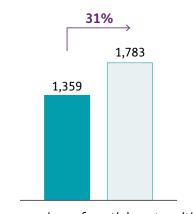
There is a greater proportion of participants with global developmental delay who reside in areas with a lower socioeconomic score

# 'Willow is quite resourceful and determined, and she is an amazing communicator.'

Kerry, mother of NDIS participant, Willow

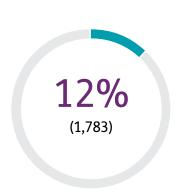
### **First Nations**

In the year ending 30 June 2023:

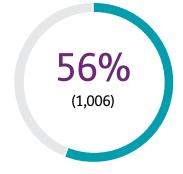


The number of participants with global developmental delay who identify as First Nations people has increased from 1,359 to 1,783, an increase of 31%.

At 30 June 2023:



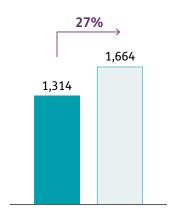
of participants with global developmental delay identified themselves as First Nations people, compared to 8% (46,694) for all participants.



of participants with global developmental delay who identify as First Nations people live in a major city, compared to 68% (417,206) for all participants.

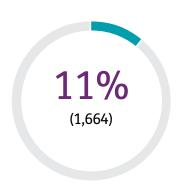
# Culturally and Linguistically Diverse (CALD)

In the year ending 30 June 2023:

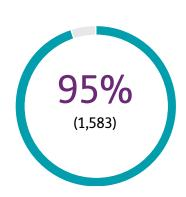


The number of participants with global developmental delay who identify as CALD has increased from 1,314 to 1,664, an increase of 27%.

At 30 June 2023:



of participants with global developmental delay identified as CALD, compared to 9% (55,751) for all participants.



of participants with global developmental delay who identify as CALD live in a major city, compared to 68% (417,206) for all participants.

# Section 2: Payments



## Total payments

In the year ending 30 June 2023:

the NDIS provided

\$221 million

of paid supports to participants with global developmental delay.

#### In the previous year:

the NDIS provided

\$161 million

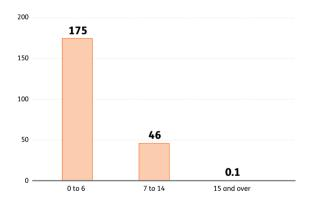
of paid supports to participants with global developmental delay.



#### Total payments by support category (\$m)<sup>2</sup>

Support Category	Year ending 30 June 2023	Year ending 30 June 2022	% increase
Core – daily activities	25.7	18.2	41%
Core – community	3.6	2.0	77%
Core – consumables & transport	12.7	10.6	19%
Capacity building – daily activities	156.7	113.5	38%
Capacity building – other	15.8	11.7	36%
Capital	6.9	4.8	44%
Total	221.4	160.8	38%

#### Total payments by age band for the year ending 30 June 2023 (\$m)



## Average payments

The average payment<sup>3</sup> per participant with global developmental delay was

\$16,700

for the year ending 30 June 2023.

The average payment per participant with global developmental delay was

\$15,100

for the year ending 30 June 2022.



Comparing average payments<sup>3</sup> for the same group of participants with global developmental delay between this year and last year<sup>4</sup>:

	Year ending 30 June 2023	Year ending 30 June 2022	% increase
Aged under 18 years	\$17,600	\$15,100	17%

#### **Section 3:**

# Participant outcomes and satisfaction



#### **Outcomes**

The outcome results at 30 June 2023 compare baseline results to the latest results for participants with global developmental delay who have been in the Scheme for at least two years.<sup>5</sup>

#### Family and carer employment



Participants with global developmental delay aged 14 years and under reported a family/carer employment rate of 46%, which is **lower** than the Scheme average family/carer employment rate (for participants aged 14 years and under) of **51%**.

Comparing responses at the most recent plan reassessment (between two to seven years after entry) with responses at Scheme entry, there has been a **6 percentage point increase** from **41%** to **46%** for participants aged 0 to 14 years.

#### For children aged 0 to before starting school



- 95% of parents and carers for children with global developmental delay thought the NDIS improved their child's development at their most recent plan reassessment, compared to 91% at their first reassessment. This is a 4 percentage point increase from the first reassessment.
- 96% of parents and carers for children with global developmental delay thought the
  NDIS improved their child's access to specialist services at their latest plan reassessment,
  compared to 92% at their first reassessment. This is a 4 percentage point increase
  from the first reassessment.

#### For children starting school to 14 years



- 84% of parents and carers for children with global developmental delay felt their child had become more independent as a result of the NDIS at their most recent plan reassessment, compared to 78% at their first reassessment. This is a 6 percentage point increase from the first reassessment.
- 76% of parents and carers for children with global developmental delay felt the NDIS has improved their child's relationship with family and friends at their most recent plan reassessment, compared with 69% at their first reassessment. This is a 7 percentage point increase from the first reassessment.
- **74%** of children with global developmental delay attended school in a mainstream class at their most recent plan reassessment, compared to **79%** at Scheme entry. This is a reduction of **6 percentage points**.

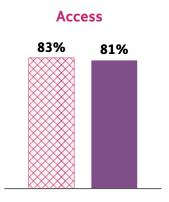
# 'Willow does a lot of Key Word Sign and communicates through a range of options, using sounds, her face, and her movements.'

Kerry, mother of NDIS participant, Willow

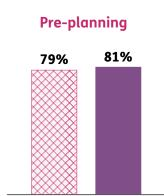
## Satisfaction

In the year ending 30 June 2023:

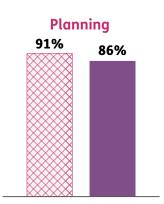
the percentage of participants with global developmental delay who rated their experience with the NDIS<sup>6</sup> as **good or very good** was:



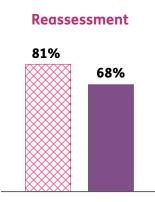
83% for the access process (compared to 81% for all participants).



**79%** for the pre-planning process (compared to 81% for all participants).



**91%** for the planning process (compared to 86% for all participants).



**81%** for the reassessment process (compared to 68% for all participants).



The weighted average satisfaction result for participants with global developmental delay who rated their experience as **good or very good** over the 4 stages of the pathway was **85%**.

- This rate was **84%** in the previous year.
- This compares to a satisfaction rate of **75%** for all participants.

# Complaints



There were **198** complaints raised by participants with global developmental delay in the year ending 30 June 2023 (a complaint rate of 1%):

- The complaint rate 12 months ago for participants with global developmental delay was **1%**, **the same as** the current year.
- This compares to a complaint rate of **6%** for all participants.

# **Section 4:** Providers



#### In the year ending 30 June 2023:

For providers supporting participants with global developmental delay:



providers received a payment<sup>8</sup>.



of payments were received by the top 10 providers.



of these providers were companies or organisations and **40%** were individuals or sole traders.

For providers supporting participants with global developmental delay who **used a plan manager**:



providers received a payment<sup>9</sup>.



of providers were registered and **66%** were unregistered<sup>10</sup>.



was paid in the year ending 30 June 2023 (**51%** of payments to participants with global developmental delay).

For providers supporting **agency-managed** participants with global developmental delay:



providers received a payment.



of providers were registered.



was paid in the year ending 30 June 2023 (**21%** of payments to participants with global developmental delay).



For providers supporting **self-managed** participants with global developmental delay, **\$62m** was paid in the year ending 30 June 2023 (which is **28%** of all payments to participants with global developmental delay). At this time, for self-managed payments, the total number of providers and the registration status of providers is unable to be determined since it is not a requirement for self-managed participants to provide the ABN at the time of payment.

#### **Key definitions**

Definitions of terms used in this dashboard are consistent with those in Appendix A of the Quarterly Report to disability ministers published on the NDIS website.

#### **SEIFA**

1. The Australian Bureau of Statistics SEIFA Index of Education and Occupation (IEO) is used by NDIA to classify participants into socio-economic deciles, with decile one representing participants in the lowest socio-economic decile, and decile ten representing participants in the highest socio-economic decile. SEIFA deciles are allocated based on the Statistical Area 1 (SA1) that a participant lives in.

#### **Payments**

- 2. The sum of the payments by support category may not equal the total payments shown in the table since the total may include payments with a "missing" support category. Daily activity supports include therapies.
- 3. Average payments per participant are calculated using a 12 month period prior to the reporting date.
- 4. The average payment for the same group of participants is compared across two different time periods (12 months ending 30 June 2023 vs 12 months ending 30 June 2022). Payments for participants who had an initial plan approved after 30 June 2022 are not included.

#### **Outcomes**

5. The Participant Outcome section compares baseline results when participants entered the Scheme or at their first plan reassessment, with results measured at the most recent participant plan reassessment for each respondent. Results are for participants who have been in the Scheme for at least two years and NDIS trial participants are excluded. All outcome results are rounded to the nearest percentage but the percentage point increases or decreases are calculated based on the unrounded results.

#### Satisfaction

6. The NDIA gathers responses at the four primary stages of the participant pathway – access, pre-planning, planning and plan reassessment.

#### Complaints

7. The complaint rate is calculated as the number of complaints in the year divided by the active participant exposure in the year.

#### **Providers**

- 8. The count of providers is by ABN and includes registered and unregistered providers supporting agency-managed participants and participants who use a plan manager. Note that for self-managed payments, the total number of providers is unable to be determined since it is not a requirement for self-managed participants to provide the ABN at the time of payment.
- 9. For each plan management type, a single provider is counted if they received a payment in the year for that plan management type. Note that a single provider can receive payments across more than one plan management type so may be included in more than one count.
- 10. A registered provider is an approved person or provider of supports who is registered with the NDIS Quality and Safeguard Commission. While a registered provider can provide supports to all participants, an unregistered provider can only provide supports to participants who use a plan manager or who are self-managed.



