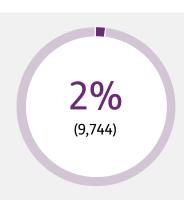
# Visual Impairment summary September 2022

# ndis

# **Insights**

As at 30 September 2022:



of the **554,917** active participants in the NDIS have a **primary** disability of visual impairment



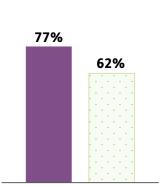
of participants with a visual impairment are aged 45 years and over



of participants with a visual impairment are Culturally and **Linguistically Diverse** (CALD)



of participants with a visual impairment have a high reported level of function



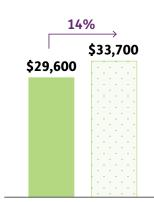
62%

of access decisions for applicants with a visual impairment resulted in the applicant joining the Scheme in the September 2022 quarter, compared to 77% of access decisions for all applicants



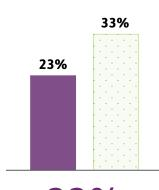
\$90 million

of paid supports were provided to participants with a visual impairment in the September 2022 quarter, compared to \$69m in the September 2021 quarter, an increase of 30%



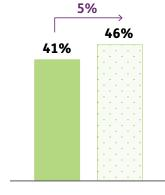
\$33,700

was the average payment in the 12 months to 30 September 2022 for a participant with a visual impairment, a 14% increase compared to the previous year



33%

of participants with a visual impairment aged 15 to 64 years said that they had a paid job at their latest reassessment, compared to 23% for the Scheme as a whole



of participants aged 15 years and over with a visual impairment said they were actively involved in a community, cultural or religious group in the last 12 months, a 4 percentage point increase compared to baseline at 33%5



was the weighted average satisfaction rate for participants with a visual impairment over the four stages of the pathway

All participants



Visual impairment

"It's important for me to work. I want to contribute and be productive." Payal, 36

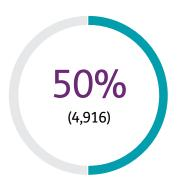


# **Section 1:** Participants

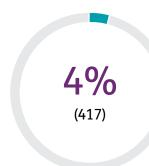


## Overview

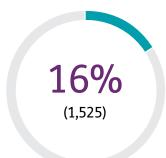
Of the **9,744** active participants with a primary disability of a visual impairment at 30 September 2022:



were male, compared to 61% (or 341,220) for all participants

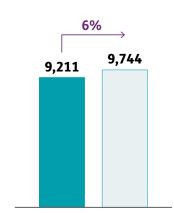


identified themselves as First Nations people, compared to 7% (or 40,842) for all participants

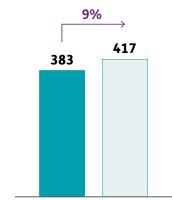


identified as CALD, compared to 9% (or 50,968) for all participants

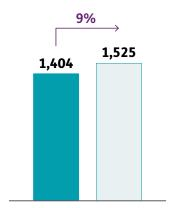
#### In the twelve months to 30 September 2022:



The number of active participants with a visual impairment has increased from 9,211 to 9,744, an increase of 6%



The number of participants with a visual impairment who identify as First Nations people has increased from 383 to 417, an increase of 9%

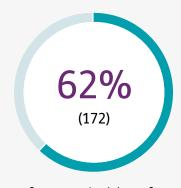


The number of participants with a visual impairment who identify as CALD has increased from 1,404 to 1,525, an increase of 9%



## Access

In the quarter to 30 September 2022:



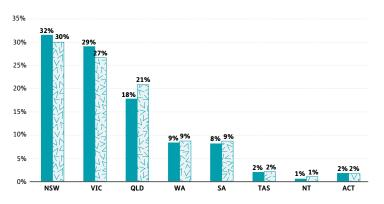
of access decisions for applicants with a visual impairment resulted in the applicant joining the Scheme, compared to 77% of access decisions for all applicants



access decisions have been made for applicants with a visual impairment (172 participants met access and are still active)

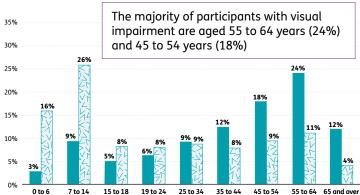
# State/Territory

#### Distribution of active participants by State/Territory



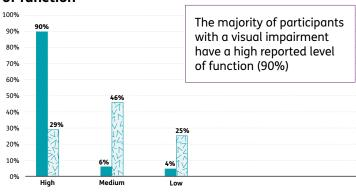
# Age band

#### Distribution of active participants by age band



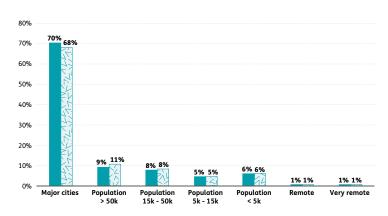
# Reported level of function

# Distribution of active participants by reported level of function



## Remoteness

#### Distribution of active participants by remoteness

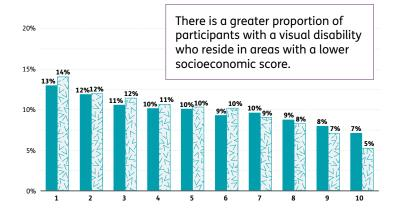


"I'm so happy and excited about doing this course and being a graduate."

Payal, 36

# SEIFA SCORE (using Index of Education and Occupation)

#### Distribution of active participants by SEIFA score<sup>1</sup>



# Section 2: Payments



## Overview

In the September 2022 quarter:

In the same quarter last year:

the NDIS provided

\$90 million

of paid supports to participants with a visual impairment

the NDIS provided

\$69 million

of paid supports to participants with a visual impairment



The average payment<sup>3</sup> per participant with a visual impairment was

\$33,700

for the 12 months ending September 2022 The average payment per participant with a visual impairment was

\$29,600

for the 12 months ending September 2021



For participants aged 18 years and over with a visual impairment

In the September 2022 quarter:

1%

were participants in SIL<sup>2</sup>

9%

of supports were paid to participants in SIL A year ago:

1%

were participants in SIL

10%

of supports were paid to participants in SIL

Comparing average payments<sup>3</sup> for the same group of participants with a visual impairment between this year and last year<sup>4</sup>:

	Sep 22	Sep 21	Change (%)
Aged under 18 years	\$13,900	\$13,300	5% ↑
Aged 18 years and over not in SIL	\$35,200	\$30,300	16%↑
Aged 18 years and over in SIL	\$314,700	\$289,700	9% ↑
All	\$34,100	\$29,600	15% ↑

### **Section 3:**

# Participant outcomes and satisfaction



### **Outcomes**

The outcome results at 30 September 2022 compare baseline results to the latest results for participants with a visual impairment who have been in the Scheme for at least two years.<sup>5</sup>

### Social and community participation

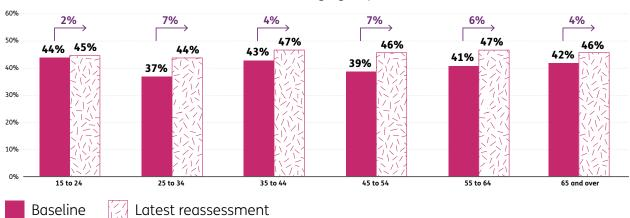


For participants aged 15 years and over with a visual impairment, **46%** said at their latest reassessment that they were actively involved in a community, cultural or religious group in the last 12 months. This compares to **43%** for the Scheme as a whole.

Comparing responses at the most recent plan reassessment (between two to six years after entry) with responses at Scheme entry (or baseline), there has been a:

- 5 percentage point increase from 41% to 46% for participants aged 15 years and over
- 6 percentage point increase from 40% to 46% for participants aged 25 years and over.

The chart below shows outcomes for different age groups.



## Participant employment

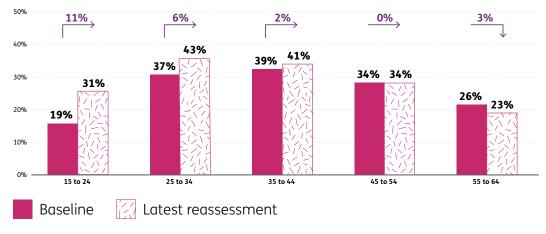


For participants aged 15 to 64 years with a visual impairment, **33%** reported that they had a paid job at their latest reassessment. This compares to **23%** for the Scheme as a whole.

Comparing responses at the most recent plan reassessment (between two to six years after entry) with responses at Scheme entry, there has been a:

- 2 percentage point increase from 31% to 33% for participants aged 15–64 years
- a minimal movement from baseline of 33% for participants aged 25–64 years.

The chart below shows outcomes for different age groups.



## Family and carer employment



Family/carers of participants with a visual impairment reported an employment rate of **58%**, which is **higher** than the Scheme average family/carer employment rate of **50%**.

Comparing responses at the most recent plan reassessment (between two to six years after entry) with responses at Scheme entry, there has been a:

- **7 percentage point increase** from **53%** to **60%** for participants aged 0 to 14 years
- minimal movement from baseline of 56% for participants aged 15 years and over
- 3 percentage point increase from 54% to 58% for participants across all ages.

## Choice and control

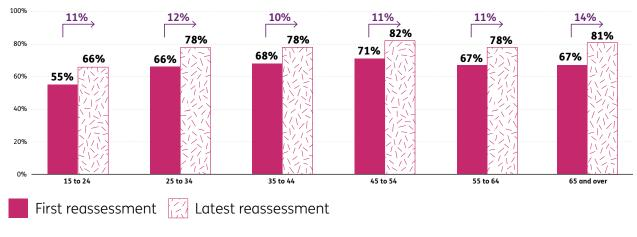


At 30 September 2022, **78%** of participants with a visual impairment aged 15 years and over indicated the NDIS has helped them have more choice and control over their life, which is **higher** than the Scheme average rate at **76%**.

Comparing responses at the most recent plan reassessment (between two to six years after entry) with responses at their first plan reassessment, there has been an:

- 11 percentage point increase from 67% to 78% for participants aged 15 years and over
- 11 percentage point increase from 68% to 80% for participants aged 25 years and over.

The chart below shows outcomes for different age groups.



## For children aged 0 to before starting school



- 93% of parents and carers for children with a visual impairment thought the NDIS improved their child's development at their most recent plan reassessment, compared to 84% at their first reassessment. This is a 9 percentage point increase from the first reassessment.
- 92% of parents and carers for children with a visual impairment thought the NDIS improved their child's access to specialist services at their latest plan reassessment, compared to 83% at their first reassessment. This is a 9 percentage point increase from the first reassessment.

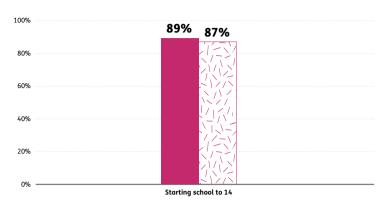
#### For children starting school to 14 years



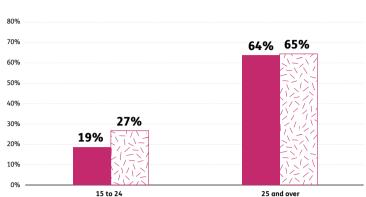
- 68% of parents and carers for children with a visual impairment felt their child had become
  more independent as a result of the NDIS at their most recent plan reassessment, compared
  to 53% at their first reassessment. This is a 15 percentage point increase from the first
  reassessment.
- 54% of parents and carers for children with a visual impairment felt the NDIS has improved their child's relationship with family and friends at their most recent plan reassessment, compared with 39% at their first reassessment. This is an 14 percentage point increase from the first reassessment.

## **Education outcomes**

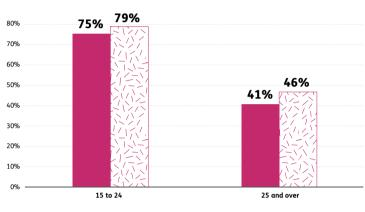
#### % of children attending school in a mainstream class



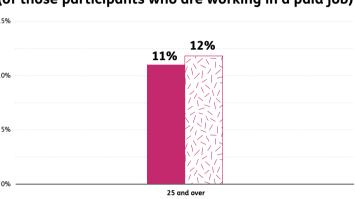
#### % who have a post-school qualification



#### % who get opportunities to learn new things



% who are working in an Australian Disability Enterprise (of those participants who are working in a paid job)



Baseline

Latest reassessment

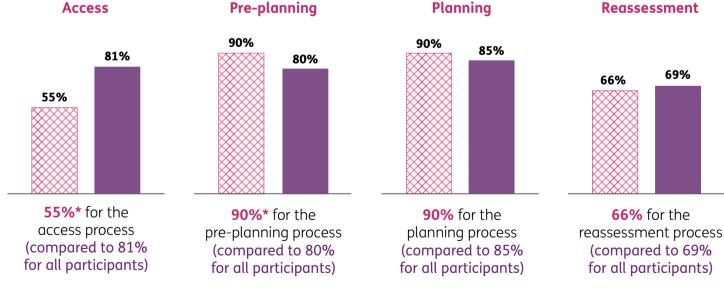
"I wouldn't want to go back to the way I was living prior to getting on the NDIS. I didn't have enough support for quality of life."

Chrystal

## Satisfaction

In the September 2022 quarter:

the percentage of participants with a visual impairment who rated their experience with the NDIS<sup>6</sup> as **good or very good** was:



\* Due to the small sample size of responses collected from participants with a visual impairment this quarter, the satisfaction results shown here are subject to higher volatility than normal.



The weighted average satisfaction result for participants with a visual impairment who rated their experience as **good or very good** over the four stages of the pathway was **71%**.

- This was 63% in the September 2021 quarter
- The overall Scheme weighted average satisfaction rate was **75%** in the September 2022 quarter.

# **Complaints**



There were **172** complaints raised by participants with a visual impairment in the September

- 2022 quarter (an annualised complaint rate of 7%<sup>7</sup>):
  The annualised complaint rate 12 months ago for participants with a visual impairment was 7%, which is the same as the current quarter
- This compares to an annualised complaint rate of 7% for all participants.

# **Section 4:** Providers



#### In the September 2022 quarter:

For providers supporting participants with a visual impairment:



providers received a payment<sup>8</sup>



of payments were received by the top 10 providers

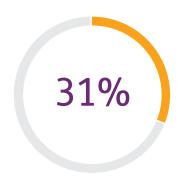


of these providers were companies or organisations and **45%** were individuals or sole traders

For providers supporting participants with a visual impairment who **used a plan manager**:



providers received a payment<sup>9</sup>



of providers were registered and **69%** were unregistered<sup>10</sup>



was paid in the September 2022 quarter (**56%** of payments to participants with a visual impairment)

For providers supporting **agency-managed** participants with a visual impairment:



providers received a payment



of providers were registered



was paid in the September 2022 quarter (**20%** of payments to participants with a visual impairment)



For providers supporting **self-managed** participants with a visual impairment, **\$21m** was paid in the September 2022 quarter (which is **24%** of all payments to participants with a visual impairment). At this time, for self-managed payments, the total number of providers and the registration status of providers is unable to be determined since it is not a requirement for self managed participants to provide the ABN at the time of payment.

### **Key definitions**

Definitions of terms used in this dashboard are consistent with those in Appendix A of the Quarterly Report to disability ministers published on the NDIS website.

#### **SEIFA**

1. The Australian Bureau of Statistics SEIFA Index of Education and Occupation (IEO) is used by NDIA to classify participants into socio-economic deciles, with decile one representing participants in the lowest socio-economic decile, and decile ten representing participants in the highest socio-economic decile. SEIFA deciles are allocated based on the Statistical Area 1 (SA1) that a participant lives in.

#### **Payments**

- 2. Supported Independent Living (SIL) is help with and/or supervision of daily tasks to develop the skills of an individual to live as independently as possible.
- 3. Average payments per participant are calculated using a 12 month period prior to the reporting date.
- 4. The average payment for the same group of participants is compared across two different time periods (12 months ending September 2022 vs 12 months ending September 2021). Payments for participants who had an initial plan approved after 30 September 2021 are not included.

#### **Outcomes**

5. The Participant Outcome section compares baseline results when participants entered the Scheme or at their first plan reassessment, with results measured at the most recent participant plan reassessment for each respondent. Results are for participants who have been in the Scheme for at least two years and NDIS trial participants are excluded. All outcome results are rounded to the nearest percentage but the percentage point increases or decreases are calculated based on the unrounded results.

#### Satisfaction

6. The NDIA gathers responses at the four primary stages of the participant pathway – access, pre-planning, planning and plan reassessment.

#### **Complaints**

7. The complaint rate is an annualised rate calculated as the number of complaints in the quarter divided by the active participant exposure in the quarter.

#### **Providers**

- 8. The count of providers is by ABN and includes providers supporting agency-managed participants, participants who use a plan manager and self-managed participants. Note that for self managed payments, the total number of providers is unable to be determined since it is not a requirement for self-managed participants to provide the ABN at the time of payment.
- 9. For each plan management type, a single provider is counted if they received a payment in the quarter for that plan management type. Note that a single provider can receive payments across more than one plan management type so may be included in more than one count.
- 10. A registered provider is an approved person or provider of supports who is registered with the NDIS Quality and Safeguard Commission. While a registered provider can provide supports to all participants, an unregistered provider can only provide supports to participants who use a plan manager or who are self-managed.

