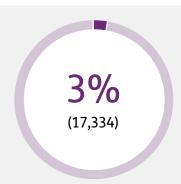
Cerebral palsy summary September 2022

ndis

Insights

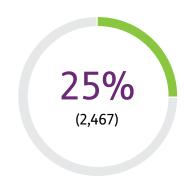
As at 30 September 2022:



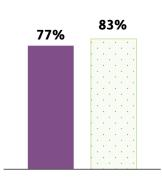
of the **554,917** active participants in the NDIS have a primary disability of cerebral palsy



of participants with cerebral palsy are aged over 18 years



of participants with cerebral palsy aged 18 years and over are in supported independent living (SIL)², compared to 10% for all participants aged 18 years and over



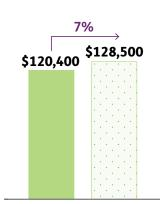
83%

of access decisions for applicants with cerebral palsy resulted in the applicant joining the Scheme in the September 2022 quarter, compared to 77% of access decisions for all applicants



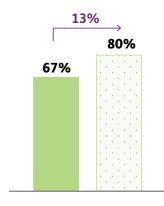
\$589 million

of paid supports were provided to participants with cerebral palsy in the September 2022 quarter, compared to \$513m in the September 2021 quarter, an increase of 15%



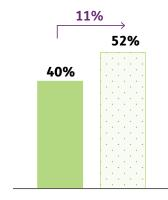
\$128,500

was the average payment in the 12 months to 30 September 2022 for a participant with cerebral palsy, a 7% increase compared to the previous year



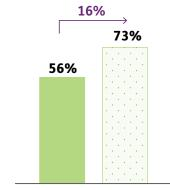
80%

of participants aged 15 years and over with cerebral palsy said the NDIS had helped them have more choice and control, an increase of 13 percentage points compared to their first reassessment⁵



52%

of participants aged 15 years and over with cerebral palsy said they were actively involved in a community, cultural or religious group in the last 12 months, an increase of 11 percentage points compared to baseline⁵



73%

of family/carers of school children with cerebral palsy (up to 14 years of age) felt their child had become more independent, an increase of 16 percentage points compared to their first reassessment⁵



"I like everything I do at work; we work alongside each other regardless of disability." Alana, 61

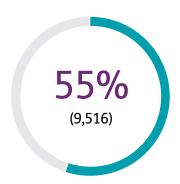


Section 1: Participants

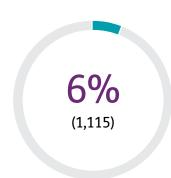


Overview

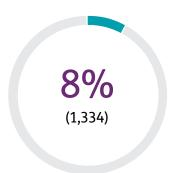
Of the **17,334** active participants with a primary disability of cerebral palsy at 30 September 2022:



were male, compared to 61% (or 341,220) for all participants

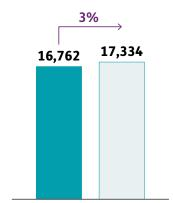


identified themselves as First Nations people, compared to 7% (or 40,842) for all participants

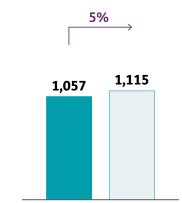


identified as Culturally and Linguistically Diverse (CALD), compared to 9% (or 50,968) for all participants

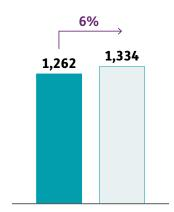
In the twelve months to 30 September 2022:



The number of active participants with cerebral palsy has increased from 16,762 to 17,334, an increase of 3%



The number of participants with cerebral palsy who identify as First Nations people has increased from 1,057 to 1,115, an increase of 5%

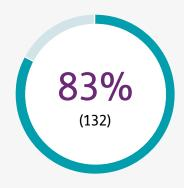


The number of participants with cerebral palsy who identify as CALD has increased from 1,262 to 1,334, an increase of 6%



Access

In the quarter to 30 September 2022:



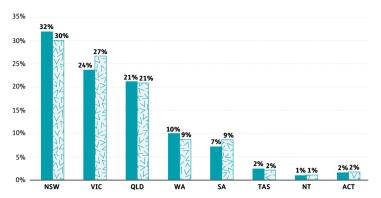
of access decisions for applicants with cerebral palsy resulted in the applicant joining the Scheme in the September 2022 quarter, compared to 77% of access decisions for all applicants



access decisions have been made for applicants with cerebral palsy (132 participants met access and are still active)

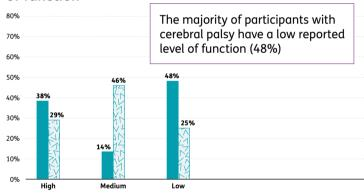
State/Territory

Distribution of active participants by State/Territory



Reported level of function

Distribution of active participants by reported level of function

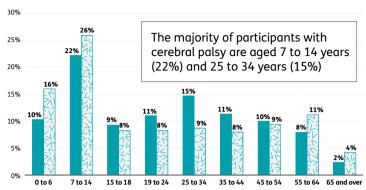


"I feel really positive about myself and feel I can achieve my goals."

Alanna, 51

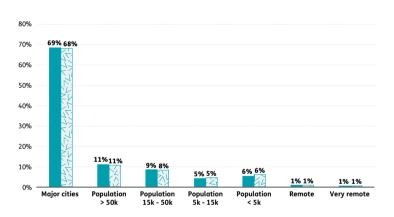
Age band

Distribution of active participants by age band



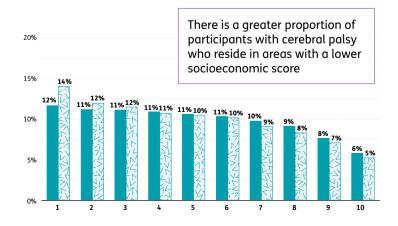
Remoteness

Distribution of active participants by remoteness



SEIFA SCORE (using Index of Education and Occupation)

Distribution of active participants by SEIFA score¹



Section 2: Payments



Overview

In the September 2022 quarter:

In the same quarter last year:

the NDIS provided

\$589 million

of paid supports to participants with cerebral palsy

the NDIS provided

\$513 million

of paid supports to participants with cerebral palsy



The average payment³ per participant with cerebral palsy was

\$128,500

for the 12 months ending September 2022

The average payment per participant with cerebral palsy was

\$120,400

for the 12 months ending September 2021



For participants aged 18 years and over with cerebral palsy

In the September 2022 quarter:

25%

were participants in SIL²

51%

of supports were paid to participants in SIL A year ago:

25%

were participants in SIL

53%

of supports were paid to participants in SIL

Comparing average payments³ for the same group of participants with cerebral palsy between this year and last year⁴:

	Sep 22	Sep 21	Change (%)
Aged under 18 years	\$56,400	\$53,000	6% ↑
Aged 18 years and over not in SIL	\$118,500	\$108,800	9% ↑
Aged 18 years and over in SIL	\$384,100	\$361,800	6% ↑
All	\$130,500	\$120,400	8% ↑

Section 3:

Participant outcomes and satisfaction



Outcomes

The outcome results at 30 September 2022 compare baseline results to the latest results for participants with cerebral palsy who have been in the Scheme for at least two years.⁵

Social and community participation

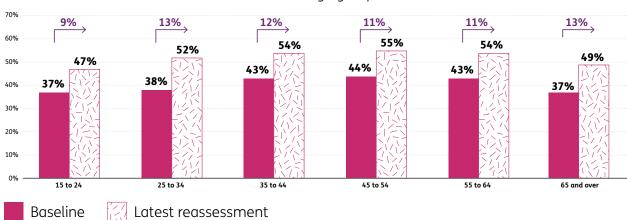


For participants aged 15 years and over with cerebral palsy, **52%** said at their latest reassessment that they were actively involved in a community, cultural or religious group in the last 12 months. This compares to **43%** for the Scheme as a whole.

Comparing responses at the most recent plan reassessment (between two to six years after entry) with responses at Scheme entry (or baseline), there has been an:

- 11 percentage point increase from 40% to 52% for participants aged 15 years and over
- 12 percentage point increase from 41% to 53% for participants aged 25 years and over.

The chart below shows outcomes for different age groups.



Participant employment

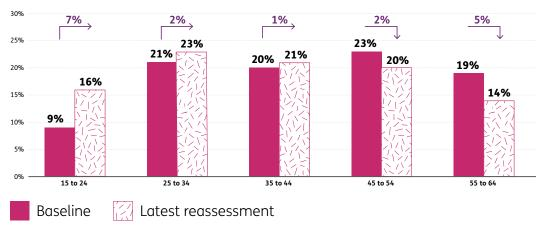


For participants aged 15 to 64 years with cerebral palsy, **19%** reported that they had a paid job at their latest reassessment. This compares to **23%** for the Scheme as a whole.

Comparing responses at the most recent plan reassessment (between two to six years after entry) with responses at Scheme entry, there has been a:

- 1 percentage point increase from 18% to 19% for participants aged 15–64 years
- minimal movement from baseline of 20% for participants aged 25-64 years.

The chart below shows outcomes for different age groups.



Family and carer employment



Family/carers of participants with cerebral palsy reported an employment rate of **48%**, which is **lower** than the Scheme average family/carer employment rate of **50%**.

Comparing responses at the most recent plan reassessment (between two to six years after entry) with responses at Scheme entry, there has been a:

- 6 percentage point increase from 44% to 50% for participants aged 0 to 14 years
- 2 percentage point increase from 44% to 46% for participants aged 15 years and over
- 4 percentage point increase from 44% to 48% for participants across all ages.

Choice and control

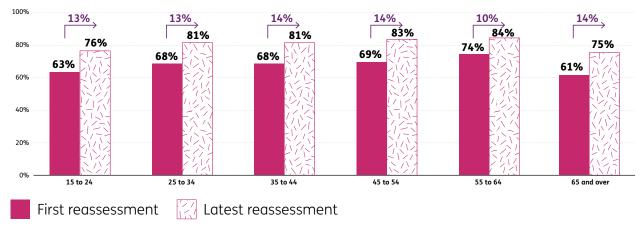


At 30 September 2022, **80%** of participants with cerebral palsy aged 15 years and over said the NDIS has helped them have more choice and control over their life, which is **higher** than the Scheme average rate at **76%**.

Comparing responses at the most recent plan reassessment (between two to six years after entry) with responses at their first plan reassessment, there has been a:

- 13 percentage point increase from 67% to 80% for participants aged 15 years and over
- 13 percentage point increase from 69% to 82% for participants aged 25 years and over.

The chart below shows outcomes for different age groups.



For children aged 0 to before starting school



96% of parents and carers for children with cerebral palsy thought the NDIS improved their child's development at their most recent plan reassessment, compared to **91%** at their first reassessment. This is a **5 percentage point increase** from the first reassessment.

their first reassessment. This is a **6 percentage point increase** from the first reassessment.

reassessment. This is a 5 percentage point increase from the first reassessment.
96% of parents and carers for children with cerebral palsy thought the NDIS improved their child's access to specialist services at their latest plan reassessment, compared to 90% at

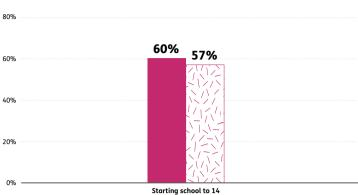
For children starting school to 14 years



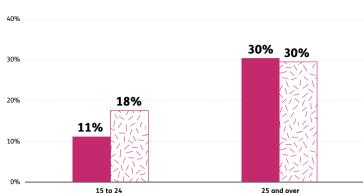
- 73% of parents and carers for children with cerebral palsy felt their child had become more independent as a result of the NDIS at their most recent plan reassessment, compared to **56%** at their first reassessment. This is a **16 percentage point increase** from the first reassessment.
- 57% of parents and carers for children with cerebral palsy felt the NDIS has improved their child's relationship with family and friends at their most recent plan reassessment, compared with 45% at their first reassessment. This is a 12 percentage point increase from the first reassessment.

Education outcomes

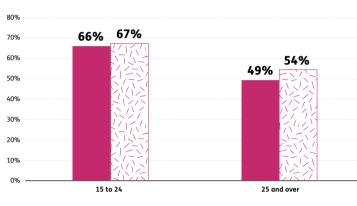
% of children attending school in a mainstream class



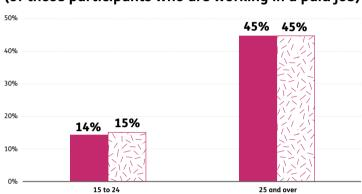
% who have a post-school qualification



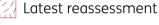
% who get opportunities to learn new things



% who are working in an Australian Disability Enterprise (of those participants who are working in a paid job)



Baseline



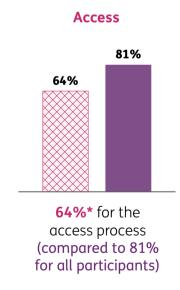
"It's been a goal of mine to move out of home into my own place, and I'm not even home sick."

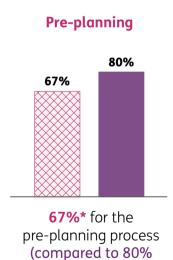
Zac, 21

Satisfaction

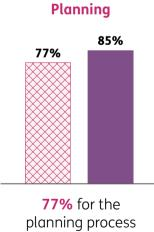
In the September 2022 quarter:

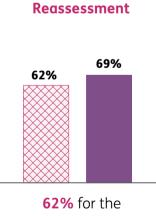
the percentage of participants with cerebral palsy who rated their experience with the NDIS⁶ as **good or very** good was:





for all participants)





(compared to 85% for all participants)

reassessment process (compared to 69% for all participants)

* Due to the small sample size of responses collected from participants with cerebral palsy this quarter, the satisfaction result shown here are subject to higher volatility than normal.



The weighted average satisfaction result for participants with cerebral palsy who rated their experience as **good or very good** over the four stages of the pathway in the September 2022 quarter was 64%.

- This was **70%** in the September 2021 quarter
- The overall Scheme weighted average satisfaction rate was **75%** in the September 2022 quarter.

Complaints



There were 497 complaints raised by participants with cerebral palsy in the September 2022

- quarter (an annualised complaint rate of **11%**⁷): The annualised complaint rate 12 months ago for participants with cerebral palsy was 11%,
- **the same as** the current quarter This compares to an annualised complaint rate of **7%** for all participants.

Section 4: Providers



In the September 2022 quarter:

For providers supporting participants with cerebral palsy:



providers received a payment⁸



of payments were received by the top 10 providers

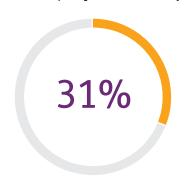


of these providers were companies or organisations and **47%** were individuals or sole traders

For providers supporting participants with cerebral palsy who **used a plan manager**:



providers received a payment⁹



of providers were registered and **69%** were unregistered¹⁰



was paid in the September 2022 quarter (**42%** of payments to participants with cerebral palsy)

For providers supporting **agency-managed** participants with cerebral palsy:



providers received a payment



of providers were registered



was paid in the September 2022 quarter (44% of payments to participants with cerebral palsy)



For providers supporting **self-managed** participants with cerebral palsy, **\$83m** was paid in the September 2022 quarter (which is **14%** of all payments to participants with cerebral palsy). At this time, for self-managed payments, the total number of providers and the registration status of providers is unable to be determined since it is not a requirement for self managed participants to provide the ABN at the time of payment.

Key definitions

Definitions of terms used in this dashboard are consistent with those in Appendix A of the Quarterly Report to disability ministers published on the NDIS website.

SEIFA

1. The Australian Bureau of Statistics SEIFA Index of Education and Occupation (IEO) is used by NDIA to classify participants into socio-economic deciles, with decile one representing participants in the lowest socio-economic decile, and decile ten representing participants in the highest socio-economic decile. SEIFA deciles are allocated based on the Statistical Area 1 (SA1) that a participant lives in.

Payments

- 2. Supported Independent Living (SIL) is help with and/or supervision of daily tasks to develop the skills of an individual to live as independently as possible.
- 3. Average payments per participant are calculated using a 12 month period prior to the reporting date.
- 4. The average payment for the same group of participants is compared across two different time periods (12 months ending September 2022 vs 12 months ending September 2021). Payments for participants who had an initial plan approved after 30 September 2021 are not included.

Outcomes

5. The Participant Outcome section compares baseline results when participants entered the Scheme or at their first plan reassessment, with results measured at the most recent participant plan reassessment for each respondent. Results are for participants who have been in the Scheme for at least two years and NDIS trial participants are excluded. All outcome results are rounded to the nearest percentage but the percentage point increases or decreases are calculated based on the unrounded results.

Satisfaction

6. The NDIA gathers responses at the four primary stages of the participant pathway – access, pre-planning, planning and plan reassessment.

Complaints

7. The complaint rate is an annualised rate calculated as the number of complaints in the quarter divided by the active participant exposure in the quarter.

Providers

- 8. The count of providers is by ABN and includes providers supporting agency-managed participants, participants who use a plan manager and self-managed participants. Note that for self managed payments, the total number of providers is unable to be determined since it is not a requirement for self-managed participants to provide the ABN at the time of payment.
- 9. For each plan management type, a single provider is counted if they received a payment in the quarter for that plan management type. Note that a single provider can receive payments across more than one plan management type so may be included in more than one count.
- 10. A registered provider is an approved person or provider of supports who is registered with the NDIS Quality and Safeguard Commission. While a registered provider can provide supports to all participants, an unregistered provider can only provide supports to participants who use a plan manager or who are self-managed.



ndis.gov.au